

Dr. Nathaniel Overmire

2090 Frank Road Columbus, Ohio 43223 (614) 525-5290 Fax (614) 525-6002

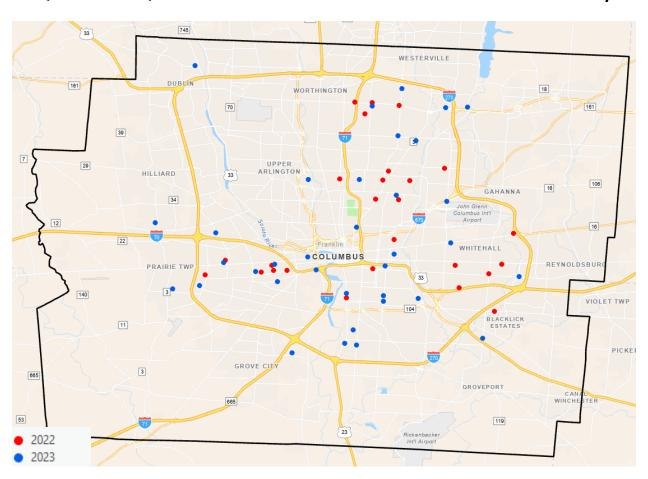
November 7th, 2023

Time Period Comparison: 1st Quarter of 2022 and 1st Quarter of 2023

Number of Firearm Related Deaths by Manner:

	Q1 2022	Q1 2023
Homicide	27	39
Suicide	24	24
Total	51	63

Q1 2022 and Q1 2023 Firearm Related Homicide Deaths in Franklin County





Dr. Nathaniel Overmire

2090 Frank Road Columbus, Ohio 43223 (614) 525-5290 Fax (614) 525-6002

Number of Firearm Related Homicide Deaths by Gender:

	Q1 2022	Q1 2023
Male	21	30
Female	6	10

Number of Firearm Related Homicide Deaths by Race and Ethnicity:

	Q1 2022	Q1 2023
Non-Hispanic White	6	8
Non-Hispanic African American	20	27
Hispanic	0	1
Other	1	4

Number of Firearm Related Homicide Deaths by Race and Gender:

	Q1 2022	Q1 2023
Non-Hispanic White Male	3	5
Non-Hispanic White Female	3	3
Non-Hispanic African American Male	17	21
Non-Hispanic African American Female	3	6

Age-Adjusted Death Rate of Firearm Related Homicide:

	Q1 2022	Q1 2023
Non-Hispanic White	0.8	1.0
Non-Hispanic African American	7.2	8.8
Hispanic	0.0	0.0

^{*} Age-adjusted death rate reported in death Per 100,000 Population Count Adjusted to US 2000 Standard Population Weight and estimated using 2021 Population Data.

Number of Firearm Related Homicide Deaths by Age:

	Q1 2022	Q1 2023
<19	7	1
20-39	16	25
40-59	4	11
60-79	0	2
80+	7	1

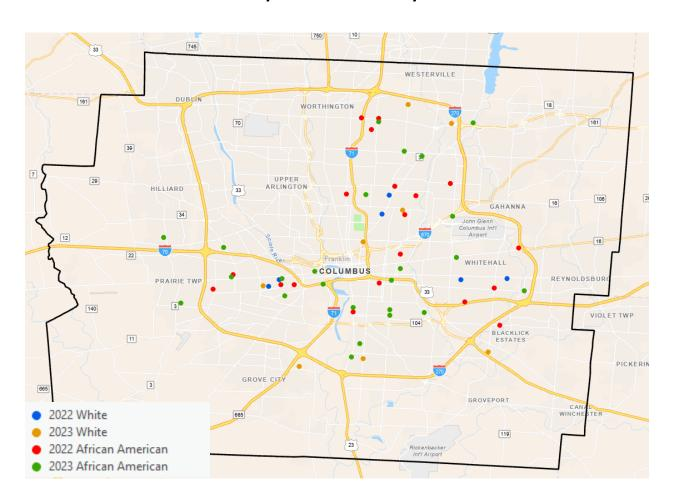
Source: MDILog 2022-2023



Dr. Nathaniel Overmire

2090 Frank Road Columbus, Ohio 43223 (614) 525-5290 Fax (614) 525-6002

Q1 2022 and Q1 2023 Firearm Related Homicide Deaths in Franklin County by Race and Ethnicity

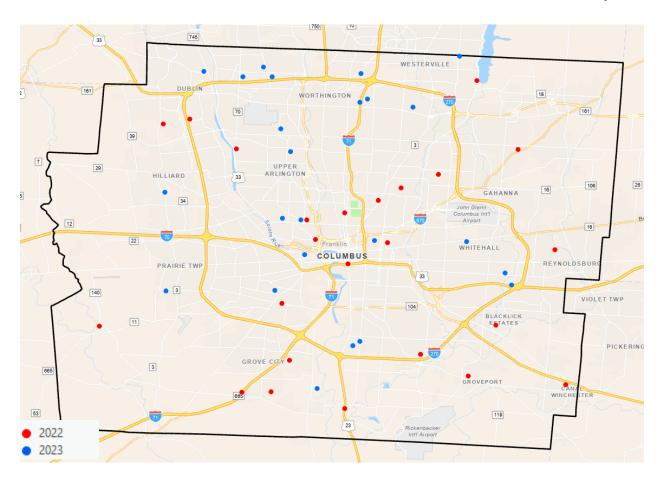




Dr. Nathaniel Overmire

2090 Frank Road Columbus, Ohio 43223 (614) 525-5290 Fax (614) 525-6002

Q1 2022 and Q1 2023 Firearm Related Suicide Deaths in Franklin County





Dr. Nathaniel Overmire

2090 Frank Road Columbus, Ohio 43223 (614) 525-5290 Fax (614) 525-6002

Number of Firearm Related Suicide Deaths by Gender:

	Q1 2022	Q1 2023
Male	21	20
Female	3	4

Number of Firearm Related Suicide b Deaths y Race and Ethnicity:

	Q1 2022	Q1 2023
Non-Hispanic White	16	17
Non-Hispanic African American	6	6
Hispanic	0	0
Other	2	1

Number of Firearm Related Suicide Deaths by Race and Gender:

	Q1 2022	Q1 2023
Non-Hispanic White Male	14	15
Non-Hispanic White Female	2	2
Non-Hispanic African American Male	5	4
Non-Hispanic African American Female	1	2

Age-Adjusted Death Rate of Firearm Related Suicide:

	Q1 2022	Q1 2023
Non-Hispanic White	1.8	2.1
Non-Hispanic African American	2.1	2.0

^{*} Age-adjusted death rate reported in death Per 100,000 Population Count Adjusted to US 2000 Standard Population Weight and estimated using 2021 Population Data.

Number of Firearm Related Suicide Deaths by Age:

	Q1 2022	Q1 2023
<19	1	2
20-39	13	6
40-59	6	10
60-79	2	4
80+	2	2



Dr. Nathaniel Overmire

2090 Frank Road Columbus, Ohio 43223 (614) 525-5290 Fax (614) 525-6002

Q1 2022 and Q1 2023 Firearm Related Suicide Deaths in Franklin County by Race and Ethnicity

